

# Insurance Industry Employment Trends: 1990-2016

### Insurance Information Institute April 2016

Robert P. Hartwig, Ph.D., CPCU, President & Economist Insurance Information Institute ◆ 110 William Street ◆ New York, NY 10038

Tel: 212.346.5520 ♦ Cell: 917.453.1885 ♦ bobh@iii.org ♦ www.iii.org

### Overview of Insurance Sector Employment Changes\*



Insurance Subsector	January 2016 Employment	February 2016 Employment	Change
CARRIERS			
P-C Direct	515,400	517,000	+1,600
Life Direct	331,500	330,800	-700
Health/Medical Direct	538,600	539,700	+1,100
Title & Other Direct	86,700	86,700	+0
Reinsurers	24,700	25,300	+600
OTHERS			
Agents/Brokers	769,700	771,500	+1,800
3rd-Party Administration	173,700	175,300	+1,600
Claims Adjusters	55,300	55,300	+0

<sup>\*</sup>Data are through February 2016 and are preliminary (i.e., subject to later revision); not seasonally adjusted.

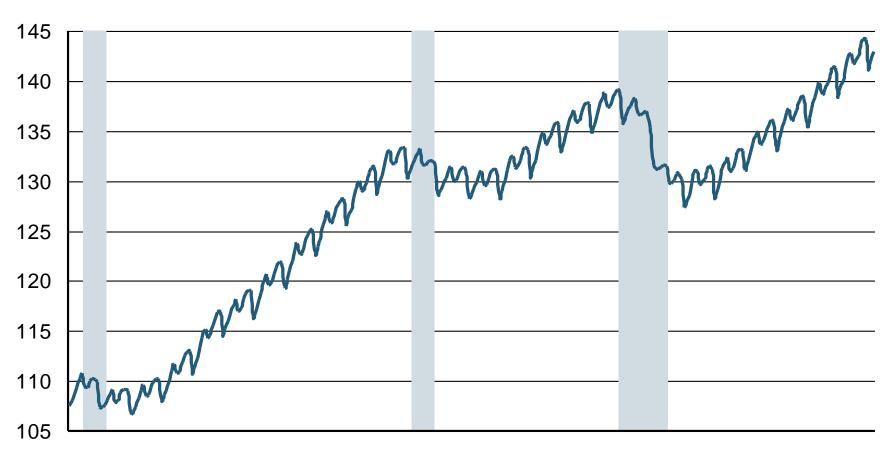


# Baselines: U.S. Employment Trends

## U.S. Nonfarm Employment, Monthly, 1990–2016\*



#### **Millions**



'90'91'92'93'94'95'96'97'98'99'00'01'02'03'04'05'06'07'08'09'10'11'12'13'14'15'16

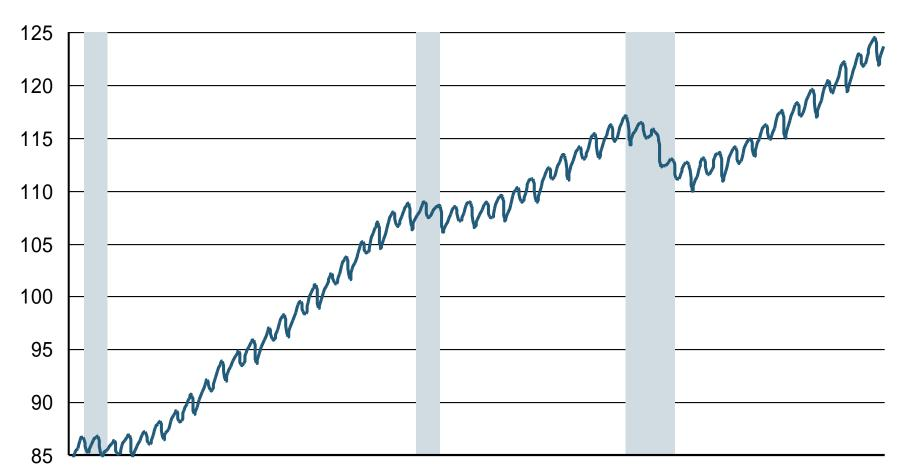
Note: Recessions indicated by gray shaded columns.

<sup>\*</sup>As of March 2016; not seasonally adjusted.

# U.S. Employment in Service Industries, Monthly, 1990–2016\*







'90 '91 '92 '93 '94 '95 '96 '97 '98 '99 '00 '01 '02 '03 '04 '05 '06 '07 '08 '09 '10 '11 '12 '13 '14 '15 '16

Note: Recessions indicated by gray shaded columns.

<sup>\*</sup>As of March 2016; not seasonally adjusted.



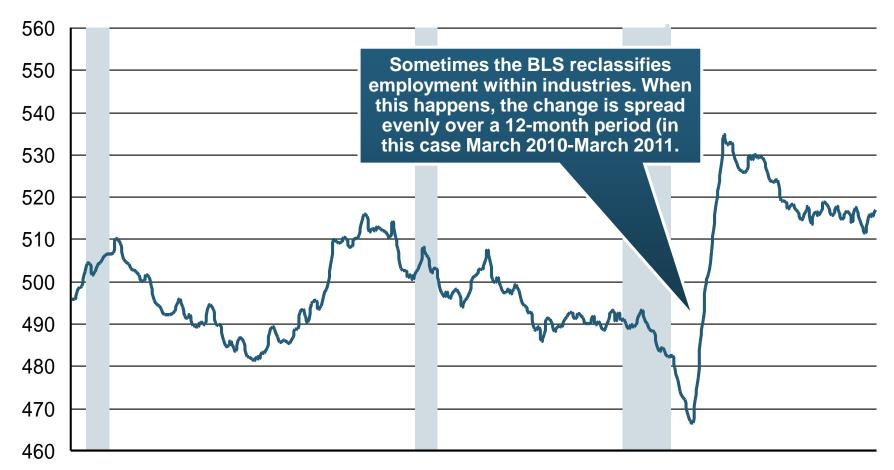
### Insurance Industry Employment Trends

From 1998 through 2013, total industry employment has stayed in a narrow band of 2.3-2.4 million; in 2014 it rose above that band

## U.S. Employment in the Direct P/C Insurance Industry: 1990–2016\*



#### **Thousands**



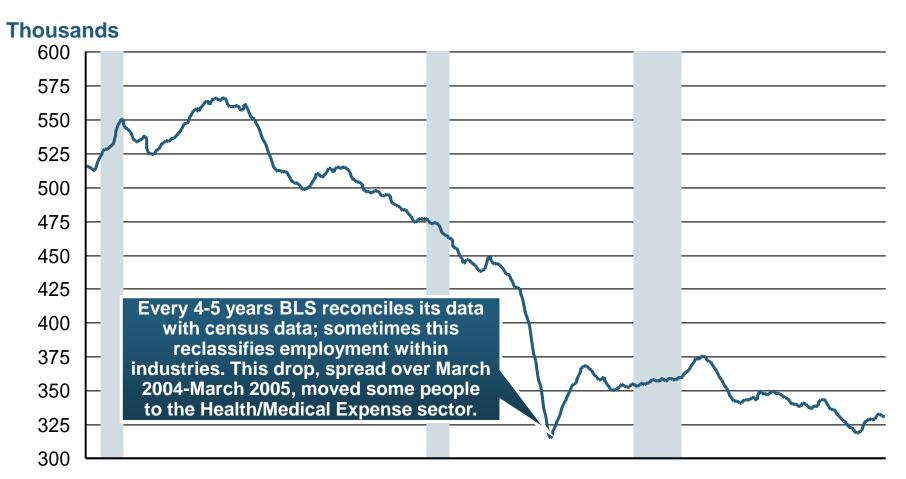
'90 '91 '92 '93 '94 '95 '96 '97 '98 '99 '00 '01 '02 '03 '04 '05 '06 '07 '08 '09 '10 '11 '12 '13 '14 '15 '16

Note: Recessions indicated by gray shaded columns.

<sup>\*</sup>As of February 2016; not seasonally adjusted; Does not include agents & brokers.

### U.S. Employment in the Direct Life Insurance Industry: 1990–2016\*





'90 '91 '92 '93 '94 '95 '96 '97 '98 '99 '00 '01 '02 '03 '04 '05 '06 '07 '08 '09 '10 '11 '12 '13 '14 '15 '16

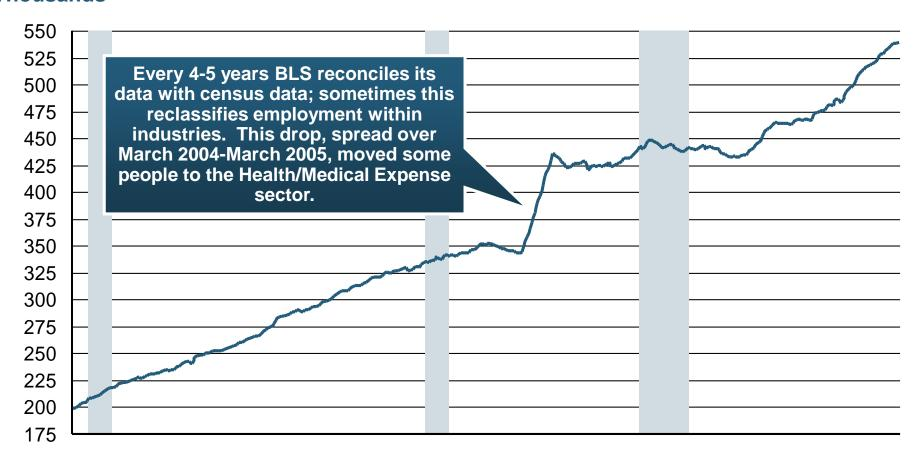
Note: Recessions indicated by gray shaded columns.

<sup>\*</sup>As of February 2016; not seasonally adjusted; Does not include agents & brokers.

### U.S. Employment in the Direct Health-Medical Insurance Industry: 1990–2016\*



#### **Thousands**



'90 '91 '92 '93 '94 '95 '96 '97 '98 '99 '00 '01 '02 '03 '04 '05 '06 '07 '08 '09 '10 '11 '12 '13 '14 '15 '16

Note: Recessions indicated by gray shaded columns.

<sup>\*</sup>As of February 2016; not seasonally adjusted; Does not include agents & brokers.

# U.S. Employment in the Reinsurance Industry: 1990–2016\*



#### **Thousands**



'90 '91 '92 '93 '94 '95 '96 '97 '98 '99 '00 '01 '02 '03 '04 '05 '06 '07 '08 '09 '10 '11 '12 '13 '14 '15 '16

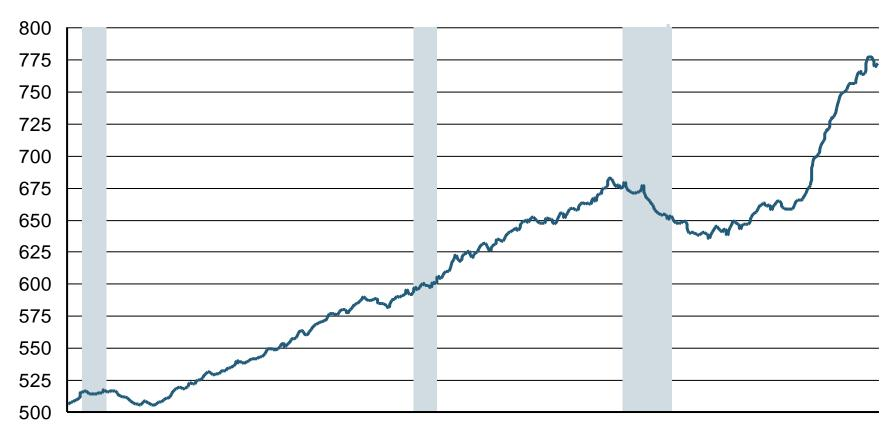
Note: Recessions indicated by gray shaded columns.

<sup>\*</sup>As of February 2016; not seasonally adjusted; Does not include agents & brokers.

### U.S. Employment in Insurance Agencies & Brokerages: 1990–2016\*



#### **Thousands**



'90 '91 '92 '93 '94 '95 '96 '97 '98 '99 '00 '01 '02 '03 '04 '05 '06 '07 '08 '09 '10 '11 '12 '13 '14 '15 '16

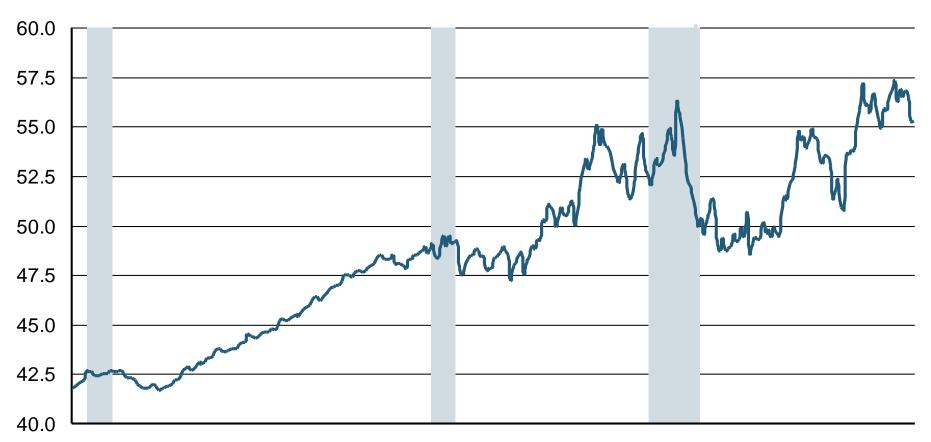
Note: Recessions indicated by gray shaded columns.

<sup>\*</sup>As of February 2016; not seasonally adjusted. Includes all types of insurance.

# U.S. Employment in Independent Claims Adjusting: 1990–2016\*



#### **Thousands**



'90 '91 '92 '93 '94 '95 '96 '97 '98 '99 '00 '01 '02 '03 '04 '05 '06 '07 '08 '09 '10 '11 '12 '13 '14 '15 '16

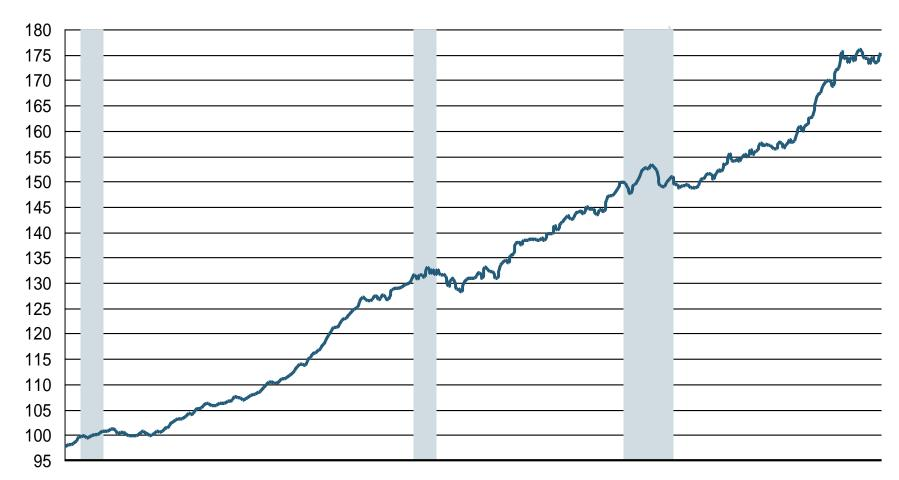
Note: Recessions indicated by gray shaded columns.

<sup>\*</sup>As of February 2016; not seasonally adjusted.

### U.S. Employment in Third-Party Administration of Insurance Funds: 1990–2016\*



#### **Thousands**



'90 '91 '92 '93 '94 '95 '96 '97 '98 '99 '00 '01 '02 '03 '04 '05 '06 '07 '08 '09 '10 '11 '12 '13 '14 '15 '16

Note: Recessions indicated by gray shaded columns.

<sup>\*</sup>As of February 2016; not seasonally adjusted. Includes all types of insurance.



#### **Insurance Information Institute Online:**

### www.iii.org

Twitter: twitter.com/bob\_hartwig

Download at: www.iii.org/insurancetopics/features/presentations