

Insurance Industry Employment Trends: 1990–2016

Insurance Information Institute August 2016

Overview of Insurance Sector Employment Changes*

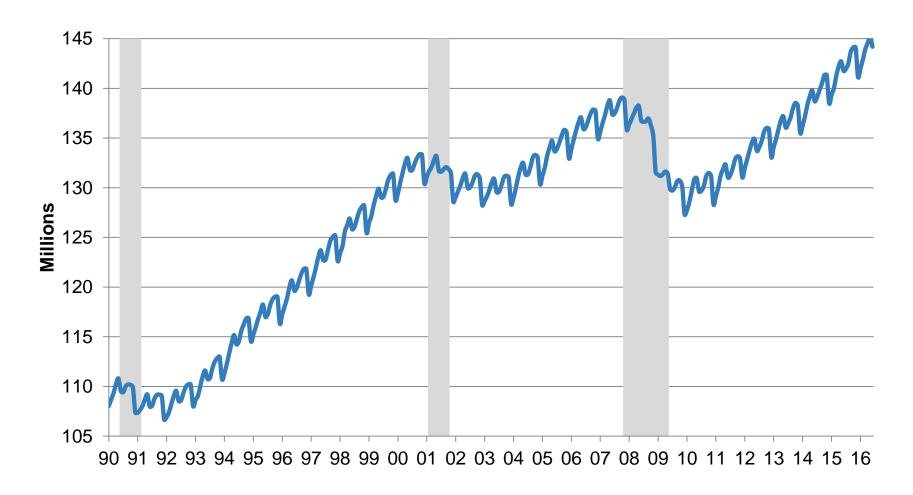
Insurance Subsector	May 2016 Employment	June 2016 Employment	Change
Carriers			
P-C Direct	519,900	525,600	+5,700
Life Direct	330,800	334,500	+3,700
Health/Medical Direct	541,700	544,100	+2,400
Title & Other Direct	88,300	89,500	+1,200
Reinsurers	24,700	24,900	+200
Others			
Agents/Brokers	774,500	776,100	+1,600
Third-Party Administration	175,900	177,400	+1,500
Claims Adjusters	57,600	58,500	+900

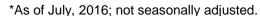


^{*}Data are through June 2016 and are preliminary (i.e., subject to later revision); not seasonally adjusted. Source: U.S. Bureau of Labor Statistics

Baselines: U.S. Employment Trends

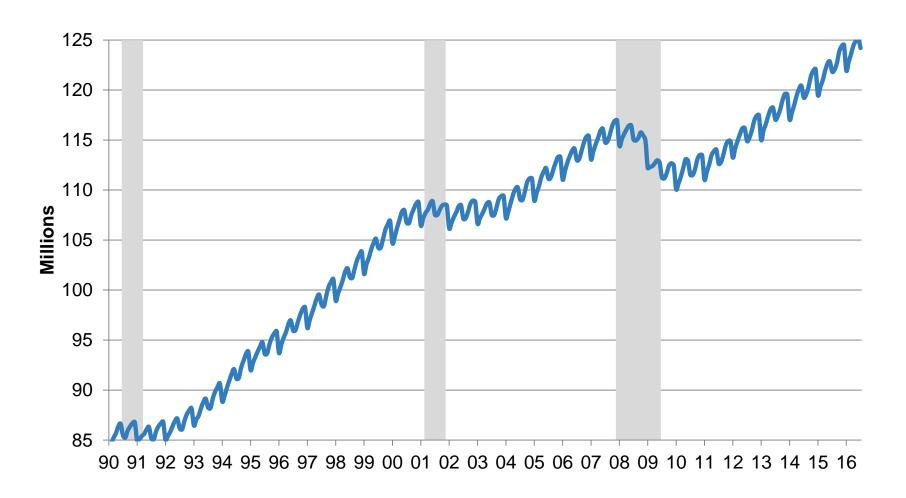
U.S. Nonfarm Employment, Monthly, 1990–2016*

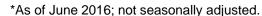




Note: Recessions indicated by gray shaded columns.

U.S. Employment in Service Industries, Monthly, 1990–2016*



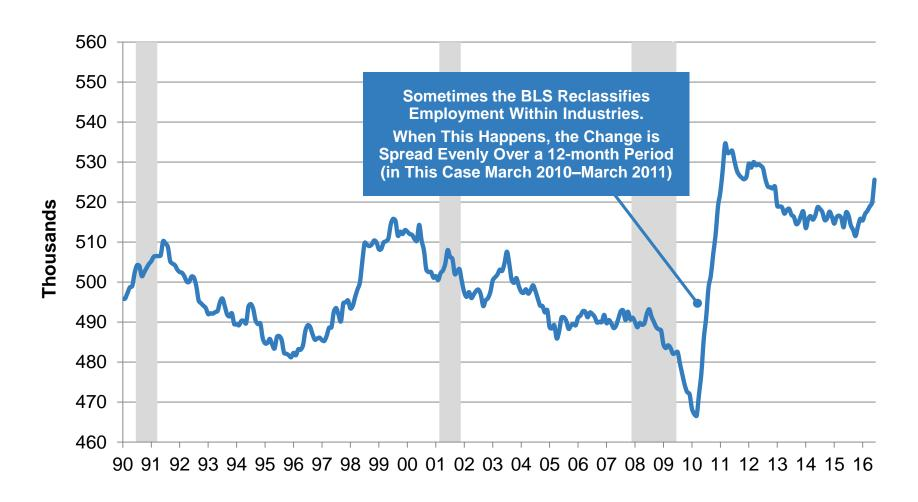


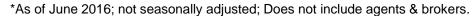
Note: Recessions indicated by gray shaded columns.

Insurance Industry Employment Trends

From 1998–2013, Total Industry Employment Has Stayed in a Narrow Band of 2.3–2.4 Million; in 2014 it Rose Above that Band

U.S. Employment in the Direct P/C Insurance Industry: 1990–2016*

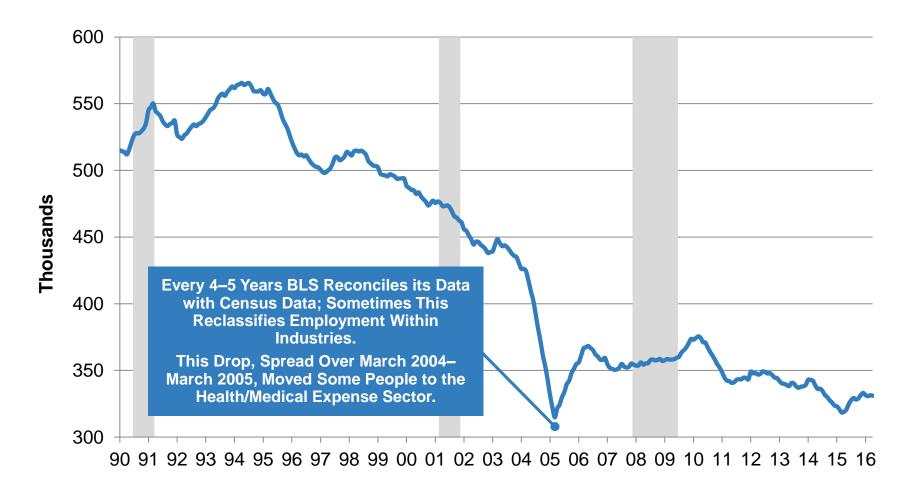




Note: Recessions indicated by gray shaded columns.



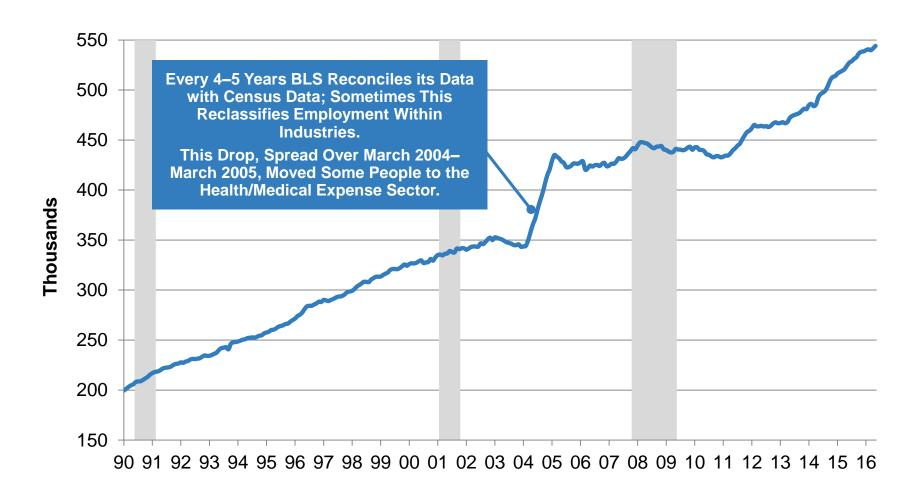
U.S. Employment in the Direct Life Insurance Industry: 1990–2016*

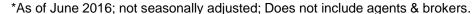




Note: Recessions indicated by gray shaded columns.

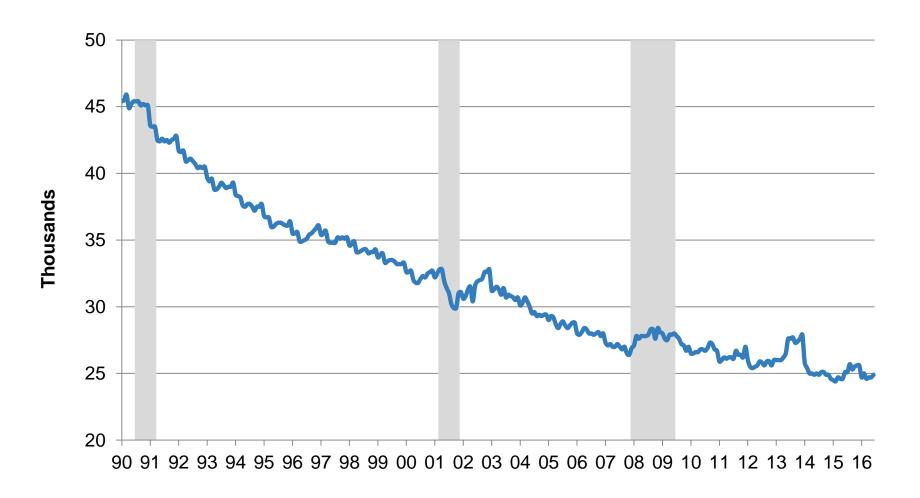
U.S. Employment in the Direct Health-Medical Insurance Industry: 1990–2016*

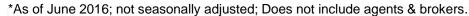




Note: Recessions indicated by gray shaded columns.

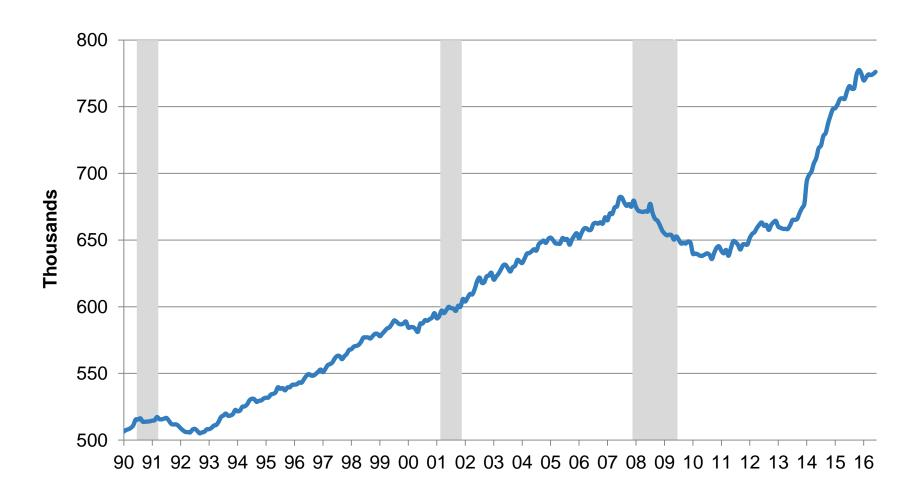
U.S. Employment in the Reinsurance Industry: 1990–2016*

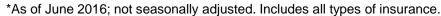




Note: Recessions indicated by gray shaded columns.

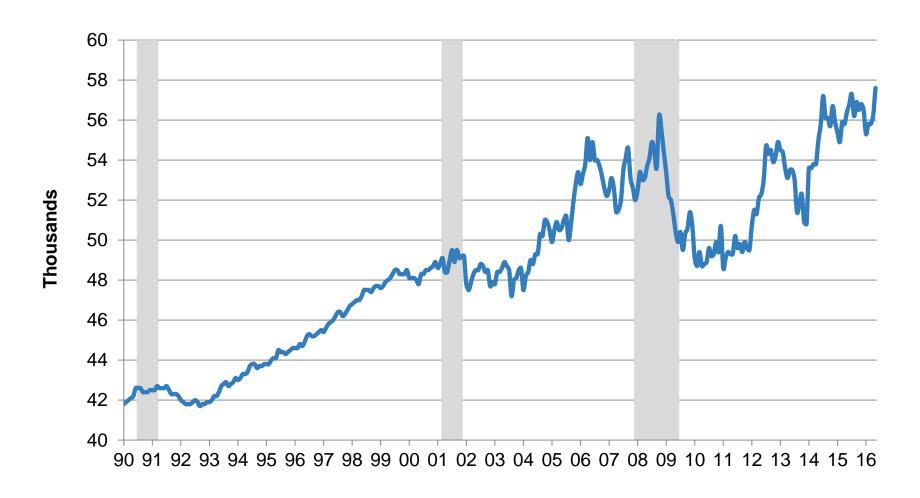
U.S. Employment in Insurance Agencies & Brokerages: 1990–2016*

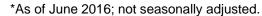




Note: Recessions indicated by gray shaded columns.

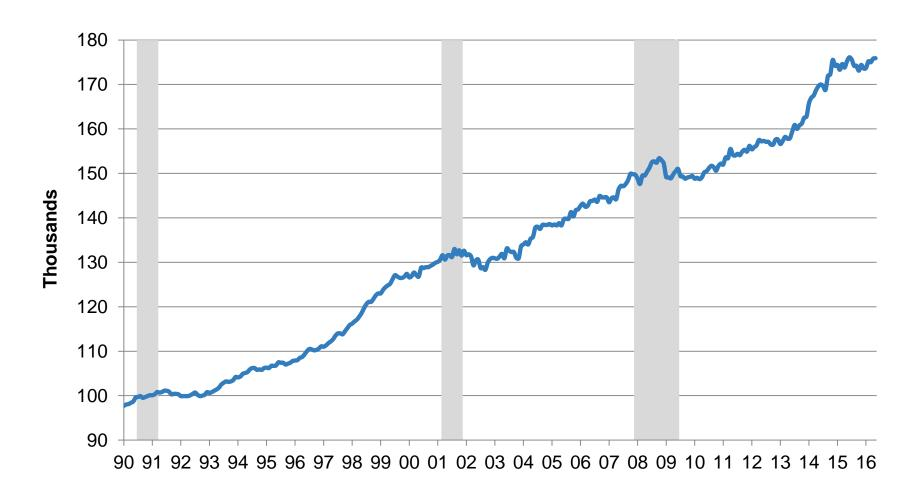
U.S. Employment in Independent Claims Adjusting: 1990–2016*

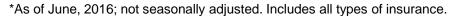




Note: Recessions indicated by gray shaded columns.

U.S. Employment in Third-Party Administration of Insurance Funds: 1990–2016*





Note: Recessions indicated by gray shaded columns.



Insurance Information Institute Online

www.iii.org

Download at www.iii.org/insurance-topics/features/presentations

Twitter: twitter.com/iii_research