

Insurance Industry Employment Trends: 1990–2016

Insurance Information Institute September 2016

Steven Weisbart, Ph.D., Vice President and Chief Economist Insurance Information Institute • 110 William Street • New York, NY 10038 Tel: 212.346.5540 • Cell: 917.494.5945 • stevenw@iii.org • www.iii.org

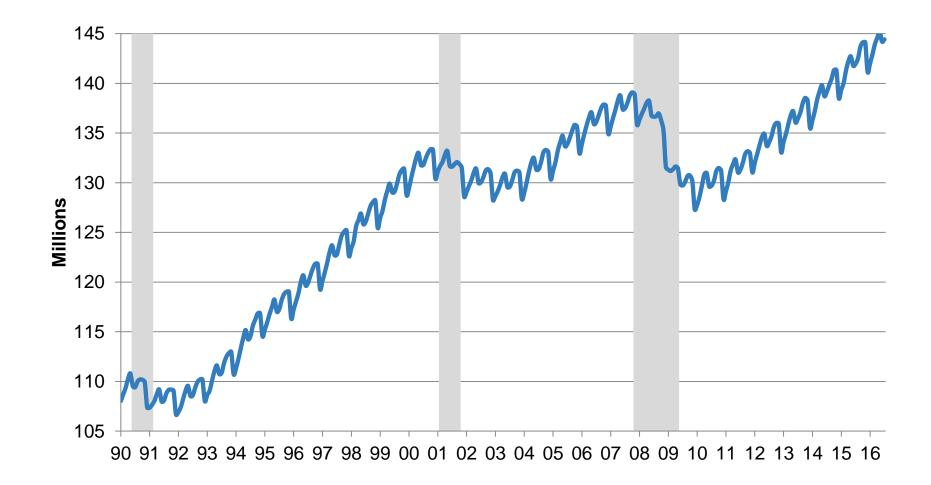
Overview of Insurance Sector Employment Changes*

Insurance Subsector	June 2016 Employment	July 2016 Employment	Change
Carriers			
P-C Direct	525,500	527,600	+2,100
Life Direct	334,500	334,900	+400
Health/Medical Direct	544,500	547,900	+3,400
Title & Other Direct	89,400	89,900	+500
Reinsurers	24,900	25,200	+300
Others			
Agents/Brokers	776,200	776,200	+0
Third-Party Administration	177,400	176,800	-600
Claims Adjusters	58,400	57,000	-1,400



Baselines: U.S. Employment Trends

U.S. Nonfarm Employment, Monthly, 1990–2016*

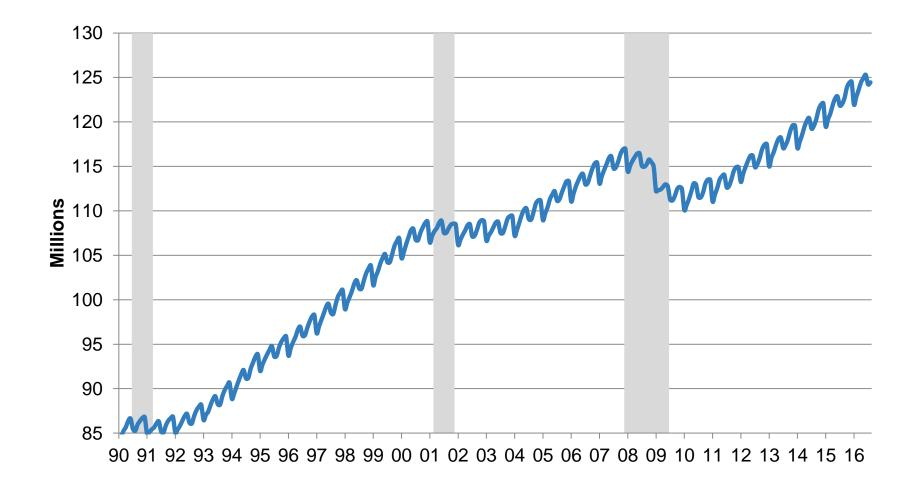


*As of August, 2016; not seasonally adjusted.

ΪÎ

Note: Recessions indicated by gray shaded columns.

U.S. Employment in Service Industries, Monthly, 1990–2016*



*As of August 2016; not seasonally adjusted.

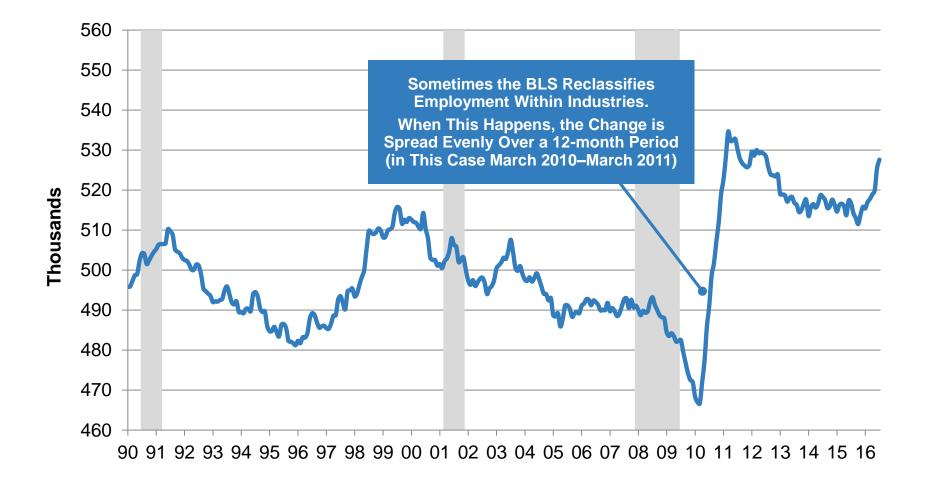
ΪÌ

Note: Recessions indicated by gray shaded columns.

Insurance Industry Employment Trends

From 1998–2013, Total Industry Employment Has Stayed in a Narrow Band of 2.3–2.4 Million; in 2014 it Rose Above that Band

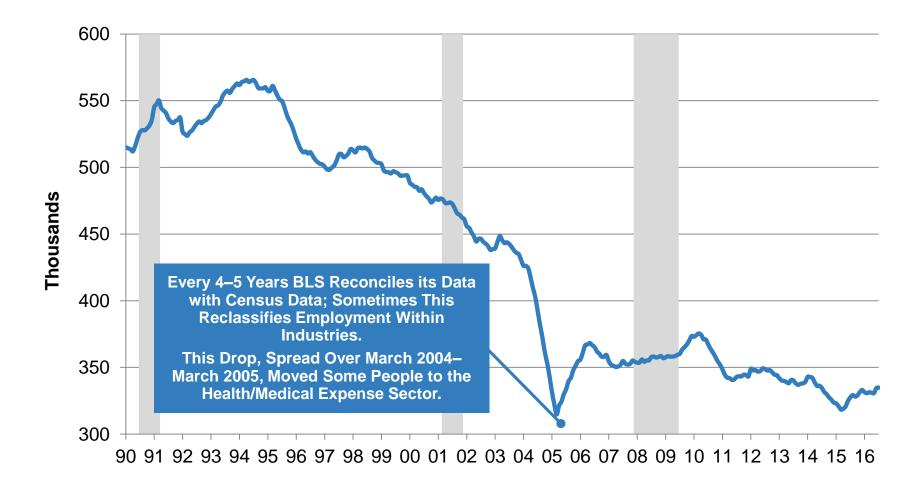
U.S. Employment in the Direct P/C Insurance Industry: 1990–2016*



*As of July 2016; not seasonally adjusted; Does not include agents & brokers.

Note: Recessions indicated by gray shaded columns.

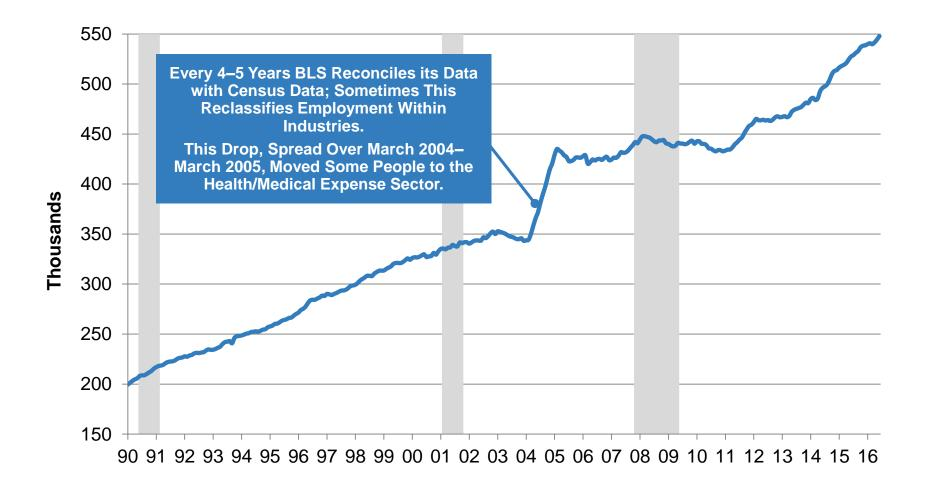
U.S. Employment in the Direct Life Insurance Industry: 1990–2016*



*As of July 2016; not seasonally adjusted; Does not include agents & brokers.

Note: Recessions indicated by gray shaded columns.

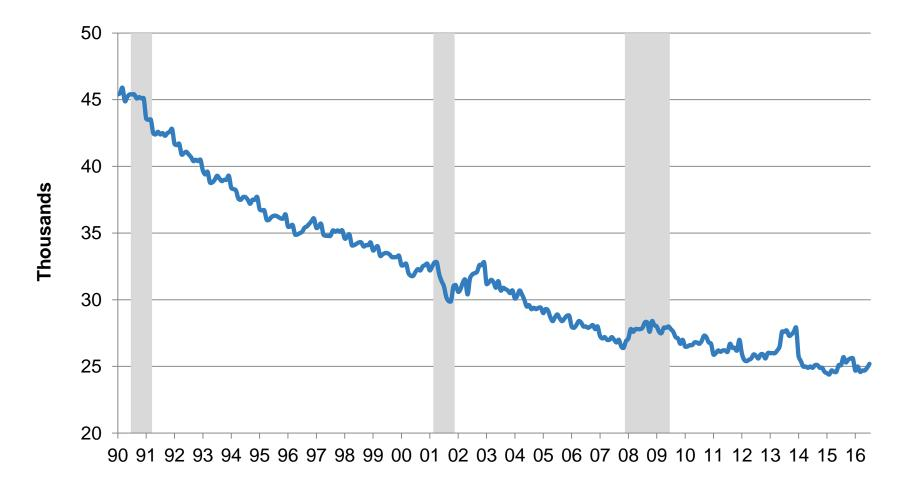
U.S. Employment in the Direct Health-Medical Insurance Industry: 1990–2016*



*As of July 2016; not seasonally adjusted; Does not include agents & brokers.

Note: Recessions indicated by gray shaded columns.

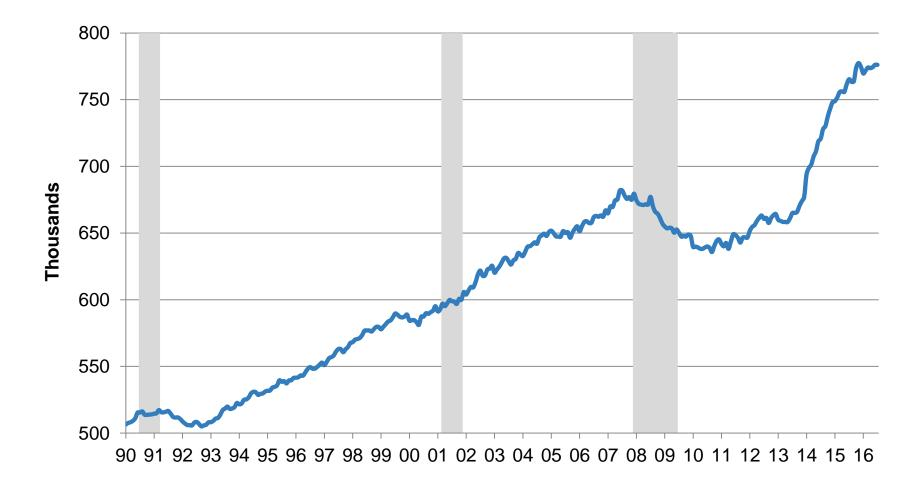
U.S. Employment in the Reinsurance Industry: 1990–2016*



*As of July 2016; not seasonally adjusted; Does not include agents & brokers.

Note: Recessions indicated by gray shaded columns.

U.S. Employment in Insurance Agencies & Brokerages: 1990–2016*



*As of July 2016; not seasonally adjusted. Includes all types of insurance.

Note: Recessions indicated by gray shaded columns.

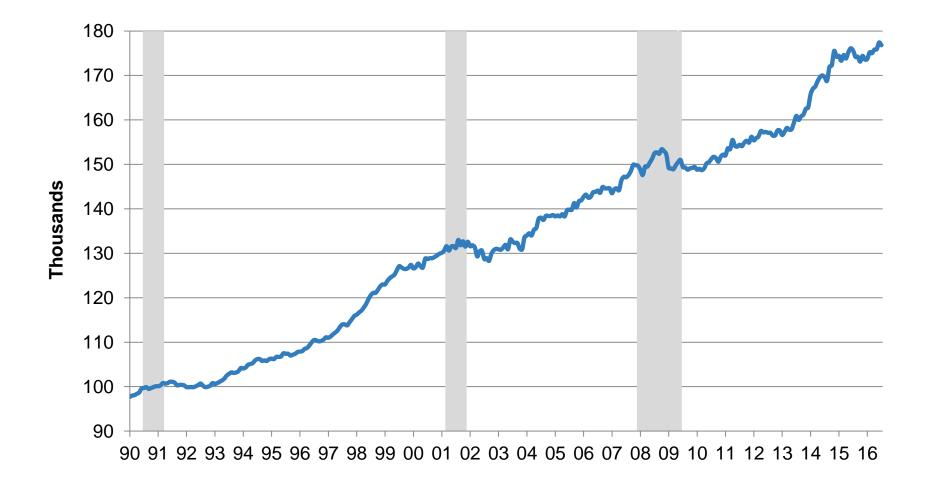
U.S. Employment in Independent Claims Adjusting: 1990–2016*



^{*}As of July 2016; not seasonally adjusted.

Note: Recessions indicated by gray shaded columns.

U.S. Employment in Third-Party Administration of Insurance Funds: 1990–2016*



*As of July, 2016; not seasonally adjusted. Includes all types of insurance.

Note: Recessions indicated by gray shaded columns.



Insurance Information Institute Online

www.iii.org

Download at <u>www.iii.org/insurance-topics/features/presentations</u> Twitter: twitter.com/iii_research