

Insurance Industry Employment Trends: 1990–2016

Insurance Information Institute October 2016

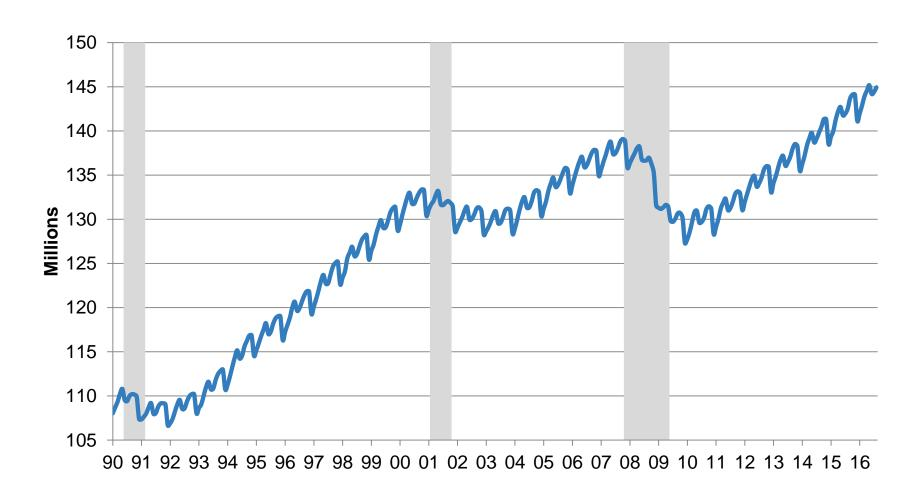
Overview of Insurance Sector Employment Changes*

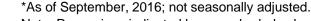
Insurance Subsector	July 2016 Employment	August 2016 Employment	Change
Carriers			
P-C Direct	527,600	524,700	-2,900
Life Direct	334,800	335,800	+1,000
Health/Medical Direct	548,000	549,300	+1,300
Title & Other Direct	89,900	90,400	+500
Reinsurers	25,200	25,000	-200
Others			
Agents/Brokers	776,000	774,400	-1,600
Third-Party Administration	176,800	176,100	-700
Claims Adjusters	57,000	58,400	+1,400



Baselines: U.S. Employment Trends

U.S. Nonfarm Employment, Monthly, 1990–2016*

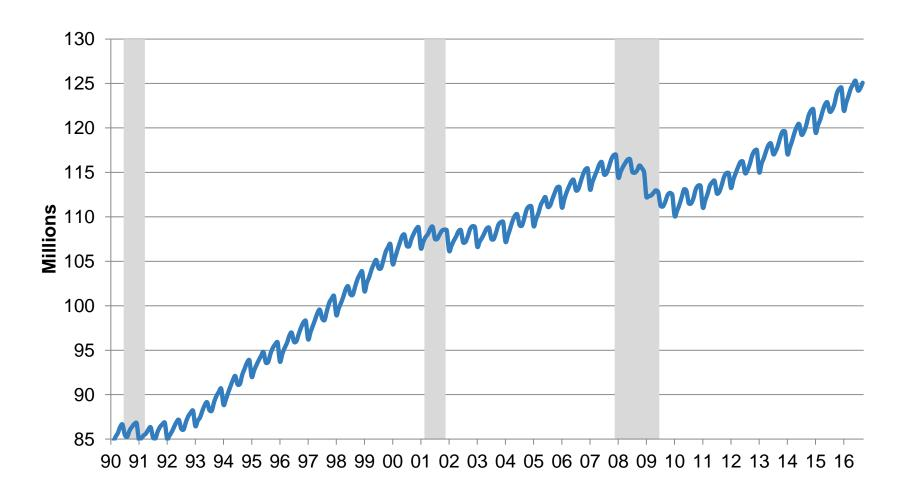




Note: Recessions indicated by gray shaded columns.



U.S. Employment in Service Industries, Monthly, 1990–2016*





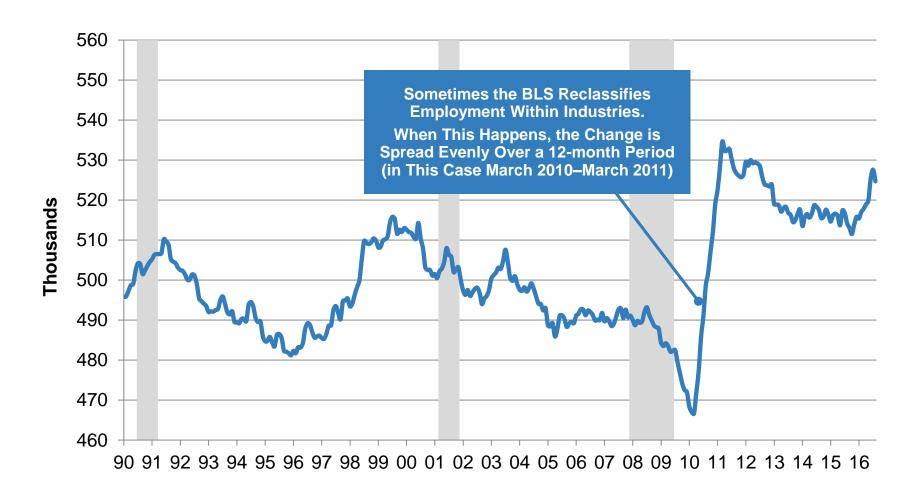
As of September 2016; not seasonally adjusted.

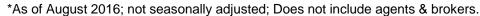
Note: Recessions indicated by gray shaded columns.

Insurance Industry Employment Trends

From 1998–2013, Total Industry Employment Has Stayed in a Narrow Band of 2.3–2.4 Million; in 2014 it Rose Above that Band

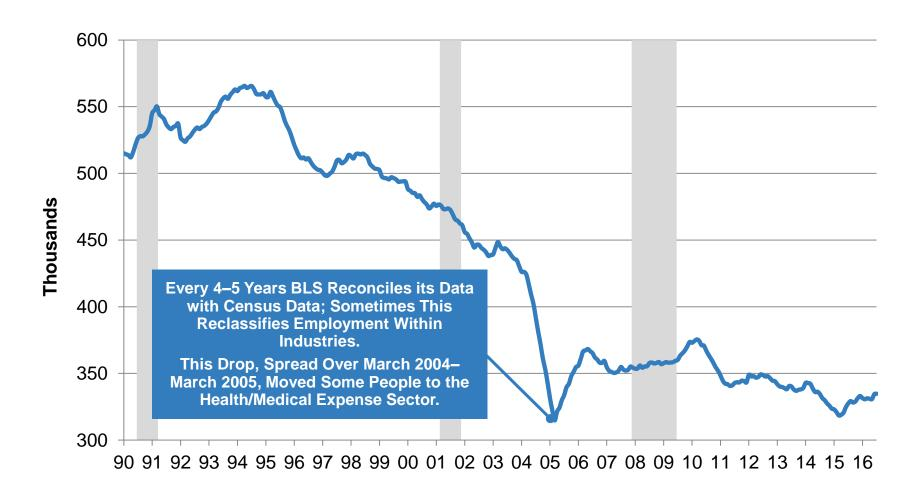
U.S. Employment in the Direct P/C Insurance Industry: 1990–2016*






Note: Recessions indicated by gray shaded columns.

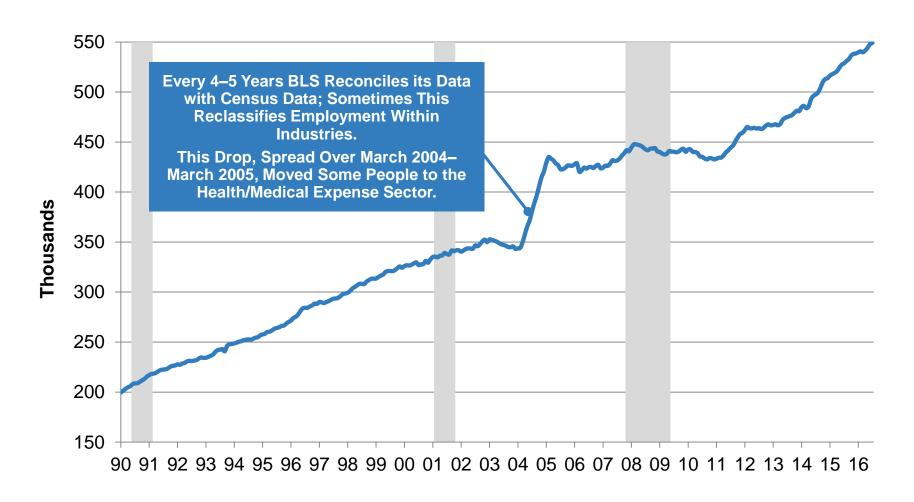
U.S. Employment in the Direct Life Insurance Industry: 1990–2016*





Note: Recessions indicated by gray shaded columns.

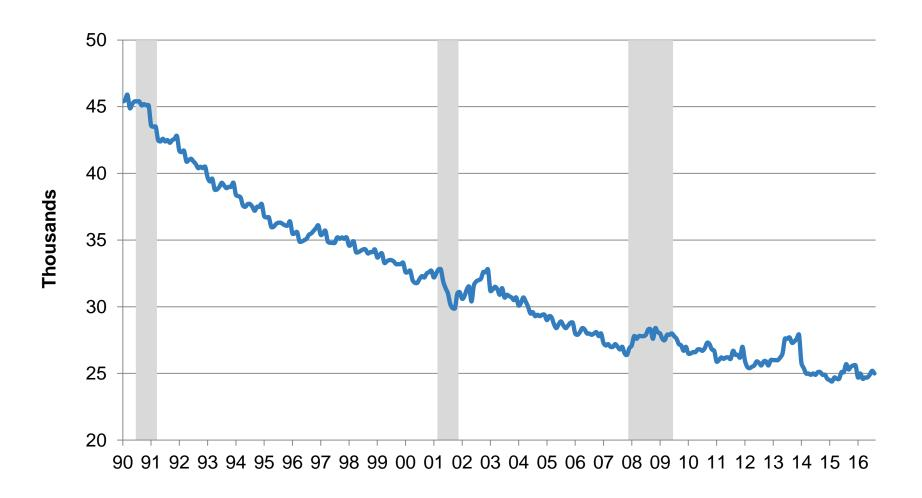
U.S. Employment in the Direct Health-Medical Insurance Industry: 1990–2016*

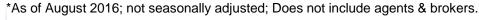




Note: Recessions indicated by gray shaded columns.

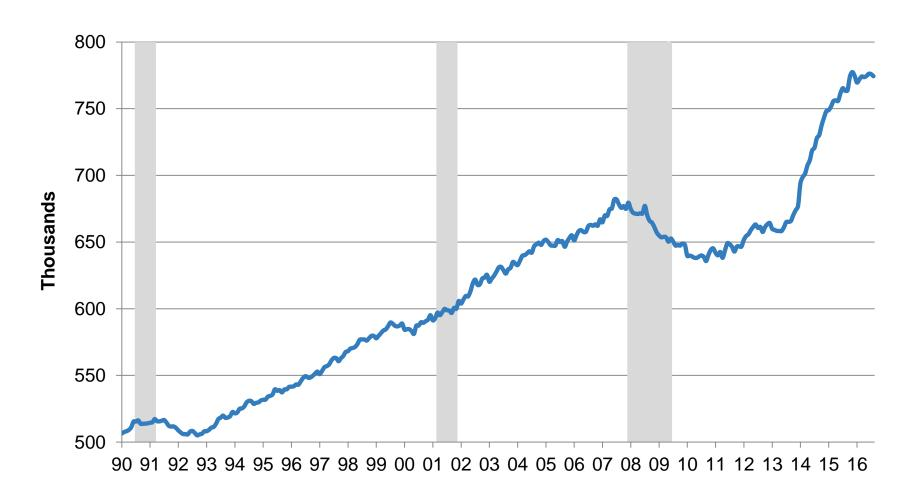
U.S. Employment in the Reinsurance Industry: 1990–2016*

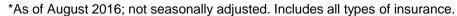




Note: Recessions indicated by gray shaded columns.

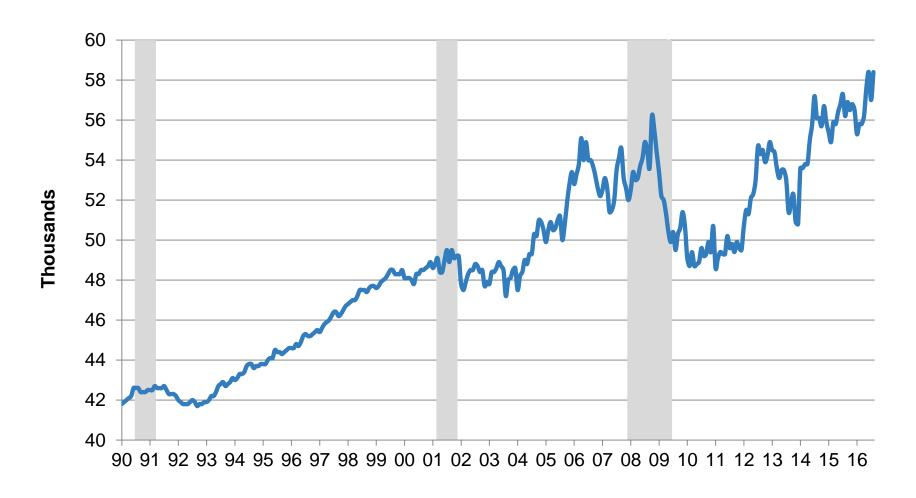
U.S. Employment in Insurance Agencies & Brokerages: 1990–2016*

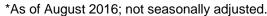




Note: Recessions indicated by gray shaded columns.

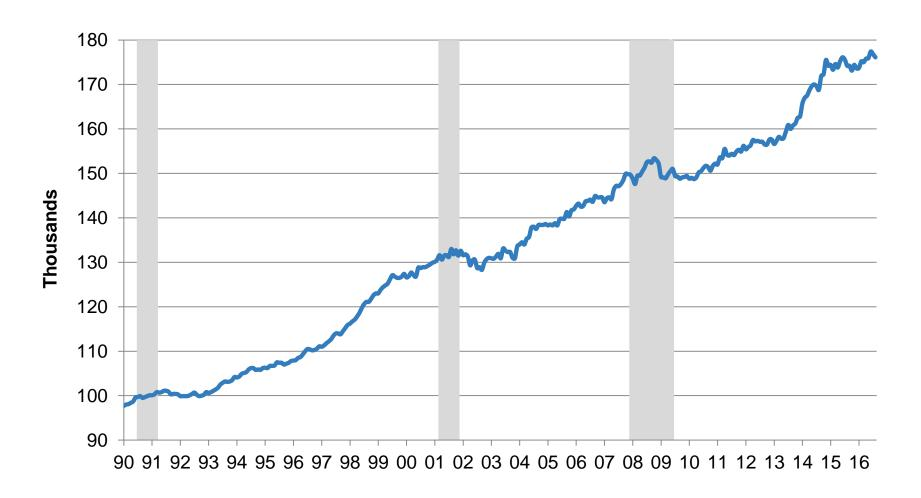
U.S. Employment in Independent Claims Adjusting: 1990–2016*

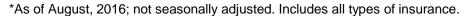




Note: Recessions indicated by gray shaded columns.

U.S. Employment in Third-Party Administration of Insurance Funds: 1990–2016*





Note: Recessions indicated by gray shaded columns.



Insurance Information Institute Online

www.iii.org

Download at www.iii.org/insurance-topics/features/presentations

Twitter: twitter.com/iii_research